CHAPTER 2

PERFORMANCE HIGHLIGHTS

INTRODUCTION

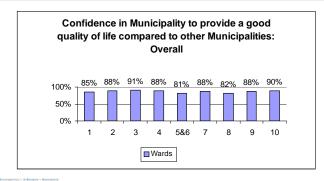
Overstrand Municipality as government closest to our communities is responsible for providing a variety of basic services, such as water, sanitation, electricity and refuse removal services. This chapter will focus on the municipality's performance with regard to service delivery during the 2007-2008 financial year.

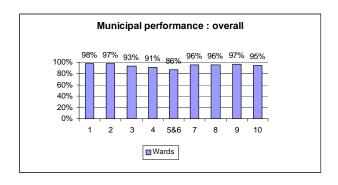
COMMUNITY PERCEPTION SURVEY

Overstrand Municipality received an overwhelmingly positive response regarding its performance from ratepayers in the Overstrand Customer Perception Survey that was conducted during April and May 2008. A total of 1411 responses were received by the end of May after physical questionnaires had been mailed to all municipal account holders at the end of March 2008 and an electronic version had been made available on the Municipality's website. According to the consultants that conducted the survey, the findings are highly representative at a general level given the relatively large sample.

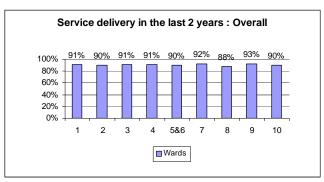
The satisfaction with the delivery of basic services, namely water provision, solid waste management (refuse removal) and electricity, all stands on or above 90%. The graphs below indicate the ward ratings.

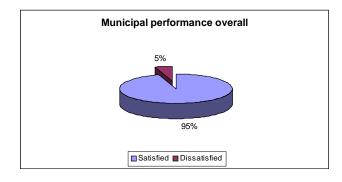
Overall respondents from Wards











National KPA	IDP STRATEGIC OBJECTIVE	INDICATOR	TARGET UNIT	TARGET SET 2007/2008	ОИТСОМЕ
		WATER			
		Installation/upgrading of pipelines	Improved water pressure and supply	June 08	Upgraded water networks in Betty's Bay, Fisherhaven and Pringle Bay
		Continuous water provision/source development	As per WSDP	Volume of water abstracted from boreholes drilled	Additional drinking water supplied to Hermanus, Baardskeerdersbosch and Buffeljactsbaai
		Networks and waterworks upgrading	Bulk services planning - WSDP	100% completion	Gansbaai WWTW 90% completed
					Franskraal WTW 100% completed
		Provision of water/new connections	% of erven with access to water	100%	100% of households with access within a radius of 200m
oment	ces	The following water services	were provided for 2007/2008		
evelo	al servi			07/08	06/07
е D	jpa	New water connection	ons	613	645
tur	ion and maintenance of municipal services	Amount of water abs	tracted or purchased	7,558,956kl	6,607,301kl
truc		Water supplied & me	tered	6,200,651kl	6,137,108kl
fras		Network bursts and le	eaks	642	396
므		ROADS			
ery and	intena	Implementation of road surfacing programme	Tarred and resurfaced roads	Kilometre of road maintained	375 km
rvice Delivery and Infrastructure Development	Provision and ma	Implementation of maintenance program as per Pavement management plan	Resealed and resurfaced roads	Kilometre of resealed and resurfaced roads	6.1 km
Basic Servii		Provision of infrastructure for pedestrians and commuters	Construction of various sidewalks	Kilometre of sidewalks	3.5 km
Bas			Construction of taxi rank shelters	100%	Taxi shelter in Mt Pleasant completed
		SEWERAGE			
		Upgrading of network infrastructure	Extension/expansion of network	100%	Full waterborne sewer connection provided to households in Kleinmond, Gansbaai and Stanford
		HOUSING			
		Management of housing capital projects	Completion of housing projects	100%	182 houses completed in Hawston
		Management of rental stock	Well maintained and updated database	Monthly updating	509 units on database
		Identify land for social housing	Land as identified per 5 5 year housing plan year housing plan		66 Erven in Hawston 21 Erven in Mt Pleasant

		Management of informal settlement via electronic database	Effective record keepin of residents and structures		5	Updated databasis and monthly reporting
		STORMWATER				
		Upgrading of stormwater systems	Construction of new pipelines	w Km n	netre of pipelines	3.1 km
		ELECTRICITY				
		Measurement of provision of services	Electrification of informa	al		Masakhane & Zwelihle comleted
		Installation of monitoring equipment	Compliance with specifi service levels set b NRS048	У		Annual report submitted to NER
		Installation of new equipment	Construction of various substations and replacement of minisubs			90% spending of budget
		The following Electricity Serv	ices were provided for :			
					07/08	06/07
		New electricity connections			115	690
		Amount of electricity generated or purchased			218,956,652kWh	210,017,158kWh
		Electricity supplied & metered			162,127,359kWh	158,125,490kWh
		Nr of electricity supply minutes lost			11176	7050
		SPORT AND RECREATION				
		Maintain and development of facilities	No of new facilities but and upgrading of existing facilities	IIT	er capital budget	7 New parks 9 Upgraded parks 9 Upgraded community facilities
		SOLID WASTE				
	nment	Ensure waste minimisation	Attention to recyclabl waste and awarenes programmes		of tons of recyclab e	Recycling at source 450 889 tons
	viro			No o	f visits to schools	6 visits to different schools
	ealthy Env	WATER				
		Monitoring of quality and compliance of water	Monthly monitoring and reporting	d 12 re	ports	Safe and reliable drinking water to all residents in compliance with SANS 24
	Ť	The main categories for rec	ycling were as follows:			
	טנ					
	fe and		2	2007/08		2006/07
	Safe and	Paper				
	of a Safe and	Paper Glass	2	271 tons 367 tons	5 2 5 3	263 tons 393 tons
	on of a Safe and	Glass Tins	3	271 tons 367 tons 39 tons		263 tons 393 tons 44 tons
	Creation of a Safe and Healthy Environ	Glass	3	271 tons 367 tons		263 tons 393 tons

		ENVIRONMENTAL MANAGEMENT			
	d int	Updated Waste Management Plan	New sewer masterplan	March 2008	Completed plan
	ent and on of th ironme	Conservation of all ecological processes, systems and scenic	Bulk services planning	100% completion of sites	Gansbaai landfill site 90% completed
	Management and Conservation of the natural environment	beauty	Conserved natural environment		Improved facilities at Stony Point Penquin Colony Improved and well maintained facilities at Fernkloof Nature Reserve
	202	Sound conservation ethic	Improved public awareness	Awareness programmes	Various schools visited as well as awareness programmes at Blue Flag beaches
		LED			
		Provide infrastructure in support of local entrepreneurs	Set of LED projects as economic opportunities in place	June 08	Fleemarket and beehive facilities created and built
		Empowering local communities to become self employed	Skills audit assessment	May 2008	Skills audit and training completed on soft skills
	conomic and Rural Development	Identify opportunities for economic development through the Development Agency	Agency established	Jun 08	Studies conducted on aquaculture opportunities, hiking trails and eco-tourism opportunities and establishment of economic development nodes
Local Economic Development		Compilation of a local services supplier database	Completed database for targeted procurement	Ongoing	Database of service providers and suplliers
	Rura	TOURISM			
	nic and	Improvement of marketing initiatives	Marketing of the Overstrand through tourism office	4 offices	DMO established with the focus on destination marketing
onomic	Promotion of Tourism, Econor	Participation in annual tourism indaba	Production of promotional material	Local emerging entrepreneurs	Information packs, exposure of tourism potential to prospective visitors and guides. 7 Local entrepreneurs supported
Local Ec		Encourage the improvement and availability of tourist amenities	Developed and improvement of tourist amenities	May 08	Stony Point Development Gearings Point development Cliff Paths and whale watching points
		RURAL DEVELOPMENT			
	Prom	Development of a rural planning process	Support to small scale farmers	Ongoing	Agriculture plan forms part of the SDF
		Identifying different soil types and plan utilization thereof	Consultant appointed to do investigation	June 08	Availability of land to small scale farmers in Gansbaai, Stanford, Zwelihle and Kleinmond. Prickly pear project in Gansbaai Flower Valley project
		JOB CREATION			
		333 OREMION	Creation of various job opportunities through capital and operational projects	Nr of job opportunities created Nr of projects	416 job opportunities 110 projects

Viability	
ancia	
lunicipal Fin	
2	

Provision of democratic and accountable governance

SCM				
Ensuring effective supply chain management processes	Approved and finalised SCM tenders and contracts	Nr of contracts/tenders	158 tenders evaluated / finalised	
Provide SCM and control	Corporate manual for SCM procedure and controls	Dec 07	Well informed and trained staff	
INCOME				
Ensuring a sustainable implementation of indigent policy	Well maintained database	Nr of indigents	2660 indigent users. A total of 11% of households are classified as indigent	
Improvement of internal control measures and systems	Effective administration and maintenance of debt management	%	Collect 85% of all outstanding debt within 90 days	
ACCOUNTING SERVICES				
Co-ordination of closedown of accounts and completion of fin statements	Financial statements completed	Annually	Statements delivered to AG end of Aug 07	
Completion of budget monitoring reports	Reports completed by 10 th working day after month end	Monthly	Reports submitted to roleplayers	
EXPENDITURE				
Capacity building of functional staff	Qualified and properly in- service trained personnel	Nr of staff trained	Training on SAMRAS/DB4 and PAY Day Monthly reports submitted	
Improvement of internal control measures and systems	Monthly management reports to CFO	% of payments	Invoice payments of 90% within 30 days	
Provision and maintenance of an effective stakeholder focus	Payment of goods and services for the municipality	%	Contractor payments 100% within 30 days of payment certificate	

		HUMAN RESOURCES			
		Management of staff and utilisation of operational budget	Maintained level of employment	%	95% level of employment
		Ensure staff development	Training programmes implemented	WPSDP	63 training interventions, 474 employees trained 36 staff on ABET training
ment	Ensuring effective EE program	EE targeted group employed in 3 highest management level	EE plan	GENDER A C W MALE 1 3 24 FM 0 1 4	
	Ensuring organizational structure and evaluation of posts	Job descriptions submitted to TASK	Nr of JD's	792 evaluations received 934 approved posts on organogram	
velop	ole go	ІТС			
Transformation and Institutional Development Provision of democratic and accountable governance	Maintaining the network and administration	Upgrading of IT network as stipulated in the IT register	June 08	Implemented and configuration of upgraded network completed	
	Establishment of backup disaster recovery and business continuity procedures	Establishment of helpdesks	Sept 07	IT helpdesk implemented and operational	
ul pu	tic an		Implementation of the disaster recovery plan	Ongoing	1st phase of plan completed
ion a	locra	COMMUNICATION			
format	Facilitation of formal and informal communication processes	Establishment of project team for internal communications	May 08	Project team meets once every quarter	
Trans	/ision	Formation of partnerships with stakeholders	Monitored public opinion/news	Ongoing	Community survey on service delivery concluded
	Prov	INTERNAL AUDIT			
	Ensuring the implementation and maintenance of effective controls	Established risk-based plans	March/April 08	Approved risk-based plans	
		Ensuring that internal audit resources are appropriate, sufficient and effectively deployed to execute the approved plan	Appointment of audit firms	May 08	Three private internal audit firms appointed to perform audit assignments

	rnance	Public Participation Customer Care			
	gove	Ensuring customer care in decentralized areas	Well trained and sensitized staff	May 08	Formal workshop with 380 officials conducted
	able	WARD COMMITTEE			
Good Governance	Provision of democratic and accountable governance	Facilitating of the public participation process through ward committee system	Transparent ward committee system	Monthly	89 meetings held over 10 wards
od Gov		COUNCIL MEETINGS			
G000		Ensuring rendering of administrative serve to Executive Mayor and Council meetings	Meetings conducted	Meeting cycle	8 Portfolio Meetings 8 Mayoral meetings 11 Council meetings
	of d	Appeals S62			
	Provision	Handling of appeals in terms of S62 of the Systems Act	Successful hearings conducted	Nr	8 hearings held

OTHER HIGHLIGHTS

ZWELIHLE MARKET VILLAGE

This facility was constructed as a local labour promotion project at a cost of R200 000. The centre offers toilets and running water and creates a proper working environment for the 24 traders who in the past had to work from the ground. With this facility the municipality promotes economic entrepreneurship and is growing the second economy. The development of the traders will be monitored and struggling businesses will be assisted in terms of capacity building, etc

ADOPTION OF RECYCLING COLOURS

The past six years, Overstrand has established itself as a leading municipality on the terrain of waste management and recycling in South Africa. The municipality has now also adopted the internationally recognised colours for the products that can be recycled in Overstrand: turquoise for glass, blue for paper, orange for plastic, green for garden waste and silver for metal. These colours are also displayed at notice boards erected at the sites where recyclable material can be left. If the colour of the product you want to leave there is not displayed, that product may not be left at that site.

VALUATION ROLL

During the time under review the Valuation roll for 2008 to 2012 was completed. 35 798 Valuations were completed, with only 61 appeals, with 120 confirmations of changes by the valuer of which was more than 10% upwards or downwards

INTEGRATED ZONING SCHEME

In the past each of the decentralised administrations had their own zoning scheme. This led to many problems and an Integrated Zoning Scheme for the Overstrand Municipality is being developed in order to promote uniformity and consistency.

SMS - SYSTEM

This system was implemented mainly to communicate disasters / emergencies / service delivery disruptions in municipal neighbourhoods / wards / areas. A total amount of 11 500 registered users are currently making use of the facility.

MAYORAL SOCIAL UPLIFTMENT PROJECT

An amount of R500 000 was made available for the following projects:

- Care for elderly
- Early childhood development programme: Upgrading of crèches and provision of educational equipment
- Health Care: Upgrading of clinics and provision of equipment

JUNIOR TOWN COUNCIL

Effort was made to once again engage the school going youth through the Junior Council, which is fully representative of all Overstrand Communities – demographically as well as geographically. Not only were opportunities created to inform the junior councillors about the municipality, but they were also granted an opportunity to give feedback on their projects to council.

The Enlighten Education Trust, an Overstrand based non-governmental organization, is facilitating the Junior Council as an educational project on behalf of the Overstrand Municipality.

EARLY CHILDHOOD DEVELOPMENT TAKEN FURTHER IN OVERSTRAND

A steering committee was appointed after an "Early Childhood Development Imbizo" on 1 August 2007 to look into ways how this important function can be promoted more efficiently in Overstrand. This group will look into aspects such as the proper co-ordination of early childhood development in our area, facilities, training and support. It is estimated that there are between 200 and 250 preschools in the Overstrand. Research has proven that children who attended a high quality preschool is more likely to complete the full twelve year cycle of primary and secondary education, less likely to fail a grade or drop out of school, less inclined to crime and drug abuse, less likely to have an unwanted pregnancy during their teenage and more likely to find employment after school. Pre-schools also contribute to better parent-child relationships.