+Setup



Overstrand Municipality

SDBIP 2010/2011:

+ Glossary

+View

+ Dashboard

+ Report

+ Admin

MAIN MENU

Overstrand Municipality

SDBIP 2010/2011: Departmental KPI Dashboard Report

Report drawn on 14 September 2011 at 11:24 for the months of July 2010 to June 2011.

Overstrand Municipality



KPI's Well Met (108 of 537)

KPI's Met (289 of 537)

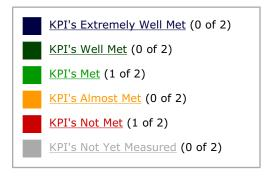
KPI's Almost Met (52 of 537)

KPI's Not Met (18 of 537)

KPI's Not Yet Measured (1 of 537)

OLEDA

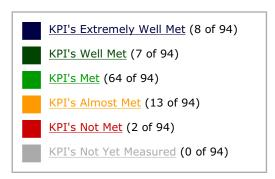
Council & Municipal Manager





Management Services

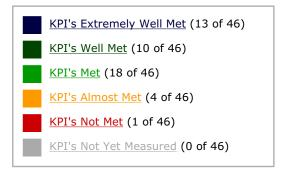
Finance



KPI's Extremely Well Met (8 of 62) KPI's Well Met (6 of 62) KPI's Met (47 of 62) KPI's Almost Met (0 of 62) KPI's Not Met (1 of 62) KPI's Not Yet Measured (0 of 62)

Protection Services

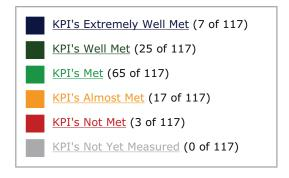
Community Services



KPI's Extremely Well Met (13 of 147) KPI's Well Met (56 of 147) KPI's Met (59 of 147) KPI's Almost Met (14 of 147) KPI's Not Met (5 of 147) KPI's Not Yet Measured (0 of 147)

Infrastructure and Planning

Economic Development







You are currently logged in as: Desiree Arrison

Logout 🗶